

# FVD 165-260 4X2 AUTO CREW





Image for illustrative purposes only.

\* Satellite Navigation functions and maps provided at no extra cost, with up to four quarterly updates provided by user free download for the first three years of ownership, after which updates can be purchased at additional cost.

# AUSTRALIA'S TOP SELLING TRUCK BRAND SINCE 1989.

## **AT A GLANCE\***

GVM	16,500 kg
GCM	32,000 kg
Power	191 kW @ 2,400 rpm
Torque	761 Nm @ 1,450 - 2,400 rpm

\* Refer to back page for detailed weight rating information

## ADVANCED TECHNOLOGY

Emissions: Euro V / ADR 80/03 Driver and passenger airbag with seatbelt pretensioner ECE-R29 compliant cab Anti-lock Braking System (ABS) Electric mirrors Electro-hydraulic cab tilt Front and rear stabiliser bars

Cruise control ISRI 6860 driver seat with integrated seatbelt ISRI 6860 front passenger seat with integrated seatbelt Cornering lamps



# DRIVELINE AND CHASSIS SPECIFICATIONS

## **ENGINE: ISUZU 6HK1-TCC**

Туре:		6 cylinder 24 valve SOHC
Displacemer	it:	7,790 cc
Compression	n Ratio:	17.5:1
Bore x Strok	e:	115 x 125 mm
Max power	(DIN-NET):	191 kW (256 HP) @ 2,400 RPM
	(JIS Gross):	198 kW (265 HP) @ 2,400 RPM
Max torque	(DIN-NET):	761 Nm (561 lb.ft) @ 1,450 - 2,400 RPM
	(JIS Gross):	788 Nm (581 lb.ft) @ 1,450 - 2,400 RPM

**Induction system:** Electronically controlled variable nozzle turbocharger with air-to-air intercooler.

Fuel injection: Direct injection high pressure common rail system. Emission control system: Cooled EGR with exhaust Diesel Particulate Diffuser (DPD). ADR 80/03 (Euro V) compliant. EEV compliant

#### TRANSMISSION

#### **ALLISON 3000 SERIES**

- 6 speed automatic. 5th generation electronic controls with adaptive shift.
- Allison long life TranSynd synthetic fluid.
- LHS and top PTO openings on transmission bellhousing. Engine driven PTO drive gear.

<ul> <li>Gear rate</li> </ul>	atios (:1)					
1st	2nd	3rd	4th	5th	6th	Rev
3.49	1.86	1.41	1.00	0.75	0.65	5.03

## **AXLES**

#### Front: MERITOR

- FG941 reverse Elliot I-beam. 6,600 kg capacity.
- Rear: MERITOR
- RS-23-161G. 10,400 kg capacity.
- Drive ratio: 6.833:1

## **SUSPENSION**

#### Front:

- Single stage alloy steel taper-leaf springs.
- Double acting hydraulic shock absorbers. Stabiliser bar.

#### Rear:

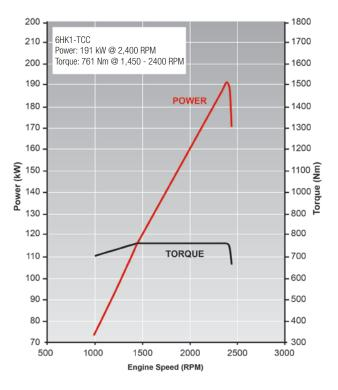
- Hendrickson HAS230 airbag. 10,400 kg capacity at ground.
- Outboard mounted double acting shock absorbers.

## BRAKES

- Meritor 'Q-Plus' dual circuit full air 'S-cam' front and rear drum brakes with auto slack adjusters.
- ABS.
- Front drum size: 419 x 127 mm
- Rear drum size: 419 x 178 mm
- · Spring park brake.
- Air controlled exhaust brake.
- Air dryer.

#### **STEERING**

- · Power assisted recirculating ball steering.
- Gear ratio: 22.4:1
- Turns lock to lock: 5.4
- Maximum angle: 45° (inside wheel) / 35° (outside wheel)



## WHEELS AND TYRES

- 22.5 x 8.25 ten stud ISO standard steel wheels.
- Steer axle: 295/80R22.5 152/148M Michelin X Multi Z Tubeless
- Drive axle: 11R22.5 148/145L Michelin X Multi D Tubeless
- Maximum tyre rating:
  - Steer axle: 7,100 kg
    - Drive axle: 11,600 kg
- Spare wheel and X Multi Z tyre assembly with winch type carrier.

## **CHASSIS FRAME**

- Cold rivetted ladder frame with parallel side rails. SAPH440 weldable steel sidemembers.
- Frame dimensions:

Side rail (mm): 258 x 85 x 10 Rear frame width (mm): 850

#### **FUEL TANK**

- Frame mounted 200L steel fuel tank.
- · Lockable fuel cap.

## **ELECTRICAL SYSTEM**

- 24 volt electrical system.
- 90 amp alternator.
- 24 volt, 5.0 kW starter motor.
- 2 x 115E41L (651 CCA) batteries connected in series.
- Underdash CAN interface unit and connector. SAE J1939 protocol. Facilitates connection to a Fleet Management System (FMS) (not supplied).

# CABIN SPECIFICATIONS AND APPOINTMENTS

## **CAB EXTERIOR**

- All steel construction with electro-hydraulic cab tilt. High tensile steel used for cab underframe.
- Complies with ECE-R29 cab strength standard.
- · Heavy duty non slip entry steps.
- 90° opening internally reinforced front doors.
- Water spray suppression guards and front mudflaps.
- · Laminated windscreen with shade band.
- Two speed windscreen wipers with intermittent wipe mode.
- Halogen multi-reflector headlamps incorporating turn signals and front foglamps. Additional door mounted side indicator lamps.
- Combination brake, turn, reverse and marker lamps, registration plate illumination lamps. Extended wiring harness. Reverse alarm.
- Roof-mounted clearance lamps.
- Heated and powered exterior main mirrors with flat glass and additional powered convex "spot" mirrors.
- Body coloured grille.
- Body coloured steel air dam bumper with side cornering lamps.
- FUPD underun bar complies with ECE-R93.

## **CAB INTERIOR**

- Isri 6860 air suspension driver's seat with pneumatic lumbar support, height, rake and automatic weight adjustment.
- Isri 6860 air suspension front passenger seat with pneumatic lumber support, height, rake and automatic weight adjustment.
- Front centre seat with folding seat back.
- · Rear bench seat with 4 seat capacity
- 3-point lap sash seatbelts in all outboard seating positions. Driver and outboard front passenger seatbelt with pre-tensioner integrated with seat. Centre seat lap belts.
- Driver and outboard front passenger airbag.
- Door and roof pillar entry assist grips. Full width rear grab rail with ashtray.
- Full interior trim, padded roof lining and vinyl floor covering. Driver and passenger windscreen header storage shelf.
- Tilt/Telescopic adjustable steering column, soft feel urethane steering wheel.
- · Electric windows.
- · Central locking with remote keyless entry and immobiliser.
- Twin cup holders. 24V cigarette lighter. Dashboard hook.
- · Front door mounted storage pockets and driver's side ashtray.
- Centre console box with storage tray. Fold down storage tray behind centre seat backrest.
- Fully integrated air conditioning and heater/demister with 4-speed fan and outlets for windscreen, side windows, face and floor. .
- Fluorescent type interior lamp with On/Door/Off switch.
- 2 DIN, two speaker multimedia unit with 6.2" LCD capacitive touch screen. 1.6GHz processor with Android operating system. DAB+ digital radio and fully integrated Bluetooth with voice recognition. Inbuilt PDF, photo and movie viewer. Internet radio accessible via smartphone. 32GB internal file storage. USB and auxilliary input connection provisions. Firmware and map updates possible via smartphone.
- DIN sized compartment for storage or for CB radio installation.

## **ISUZU SATELLITE NAVIGATION**

Integrated with multimedia unit. Displayed information includes:

- Points of interest and Isuzu truck dealer locations.
- Road safety alerts.
- Speed limits and traffic signals.
- Route selection based on entered information such as vehicle weight and dimensions.

## **DRIVER CONTROLS**

- Key-operated engine start/stop and steering lock. Engine idle speed control.
- DPD regeneration.
- Pushbutton gear selection control.
- Left side combination stalk: Windscreen wipers, washers and exhaust brake.
- Right side combination stalk: Turn signals, headlamps and cruise control.

## **INSTRUMENTATION**

- Electronically driven speedometer and tachometer. Digital odometer with integrated dual tripmeter. Engine coolant temperature, fuel level and air pressure gauges.
- Warning lamps: Check engine, oil pressure, low coolant level, ABS, SRS airbag, alternator charge, service brakes, park brake, seat belt unfastened, low air pressure, low fuel level, cab lock.
- Indicator lamps: Warm up system, high beam, DPD status, exhaust brake, turn signals, cruise control.
- · Gear selection display.
- Multi-information display. Shows service interval, vehicle systems status, instantaneous and average fuel consumption, DPD bar chart, hourmeter, voltmeter, time/day/date and includes 40-120km/h adjustable vehicle speed warning.

## **OPTIONS AND GENUINE ACCESSORIES**

Include the following (extra cost, request a brochure and further details from your Isuzu dealer):

#### Multimedia unit:

- Supports up to five camera inputs. One low light capable digital camera and rear microphone input active when reversing. Four analogue cameras.
- · Reversing sensors.
- Tyre pressure monitoring system.
- Other:
- Airbag compatible bullbar.
- Air deflector.
- Rear axle cross lock.

#### **ISUZU CARE**

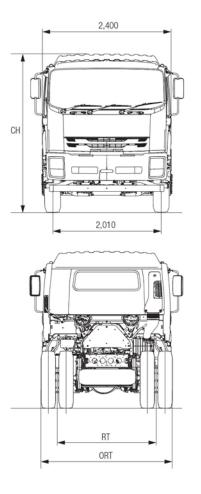
Isuzu Care gives truck owners access to products and services including Roadside Assist, Service Agreements, Extended Care, Extended Isuzu Assist and the Isuzu Care Centre. Call 1800 035 640.

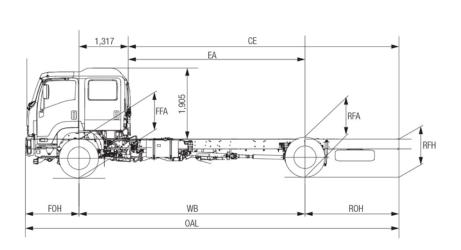


WEIGHTS (kg)								
Madala	Rati	ings* Loading Limit* (at ground)			Cab Chassis Mass #			
Models	GVM	GCM	Front	Rear	Front	Rear	Total	
FVD 165-260 AUTO CREW	16,500	32,000	6,600	10,400	3,650	2,150	5,800	

\* Vehicle ratings and front/rear weight limits are subject to government regulatory requirements and weight distribution analysis. 16,500 kg is maximum optional GVM rating. Consult your Isuzu dealer to select the correct vehicle for your specific application. # Cab chassis only as supplied and including 10 litres of fuel.

DIMENSIONS (mm) Tum Circle (m)													
Models	WB	0AL	FOH	ROH	EA	CE	RT	ORT	CH	FFA (unladen)	RFA (unladen)	RFH (unladen)	KERB TO KERB
FVD 165-260 AUTO CREW	6,050	10,005	1,440	2,515	4,625	7,248	1,840	2,450	2,880	1,000	1,015	1,040	21.1





PERFORMANCE (calculated - typical paved road)							
		Geared Speed* (top gear at peak power engine RPM)	Low Speed Gradeability (lowest forward gear assuming no wheel slip)	Engine Speed (top gear at 100km/h)			
FVD 165-260 AUTO CREW	At 16,500 kg GVM	105 km/h @ 2,400 RPM	38%	2,295 RPM			
	, 0	tora Cancult your lauru dealar far mara datailad ir		2,235 11 11			

\* Maximum speed achievable depends on vehicle frontal area as well as other factors. Consult your Isuzu dealer for more detailed information. Vehicle is speed limited to 100km/h

ISUZU WARRANTIES			ORDER CODES			
STANDARD <sup>1</sup>			Model	Code		
New Vehicle	3 years • 200,000km • 3,000 hours		FVD 165-260 AUT0 CREW	FH-FVDLF-N20		
Cab Perforation Corrosion	3 years • unlimited km					
Isuzu Assist: 24 hour roadside assistance (3 years, unlimited km)*						
EXTENDED CARE <sup>2</sup>						
Extended Warranty: 5 years • 350,000km • 5,500 hours						
Isuzu Assist: 24 hour roadside assistance (5 years, unlimited km)						

<sup>1</sup> Subject to the conditions outlined in the IAL New Vehicle Warranty, the Isuzu FVR and FVD models carry a standard factory warranty which covers the owner: (i) for the entire vehicle, for the first 36 months or 200.000 km or 3,000 hrs (whichever comes first), (ii) against cab perforation corrorsion, for 36 months and unlimited kilometres. <sup>2</sup> Extended Warranty as illustrated may be purchased to cover the owner against the failure of original components, but may exclude some components and expendable items such as oil, filters, etc. "Valid for three years from the date of new vehicle purchases. All Isuzu warranties are subject to mandatory prescribed terms under Australian Consumer law including customer guarantees. For more details visit the Isuzu website which explains Isuzu warranties in more detail, or alternatively round vare unit (warranties commone from date of delivery).

are subject to mandatory prescribed terms under Australian Consumer law including customer guarantees. For more details visit the listizi weetsite which explained is sizi warrantees in more detail, or atternatively contact your local detain.<sup>1</sup> Mi varranties commensor form date of delivery. ISUZU AUSTRALIA LIMITED ABN 97 006 962 572 ("IAL"). The information in this spec sheet was correct at time of printing, but all measurements, specifications and equipment are subject to change without notice. Some equipment may have been changed and/or is available at extra cost. IAL may make changes at any time without notice, in prices, colours, materials, equipment and models. KL makes all reasonable attempts to ensure the availability of all vehicles and equipment. The information in this spec sheet is general in nature. Your Issue attempts to ensure the availability of all vehicles and equipment. The information in this spec sheet is general in nature. Your Issue date can confirm all measurements, specifications and vehicle / equipment availability upon request. To the extent permitted by the law, IAL is not liable to any person as result of reliance on the content of this spec sheet.

